BTK mutation affects cytokine production after viral RNA recognition in myeloid dendritic cell

Sochorová K., Špíšek R., Šedivá A., Bartůňková J.

Department of Immunology, 2nd Medical School, Charles University Prague

Litzman J.

Department of Clinical Immunology and Allergology, St. Anne's University Hospital, Brno

Dendritic cells

- antigen presenting cells
- stimulation of naive T cells
- Toll-like receptors

Bruton's tyrosin kinase

- protein in B cells development
- mutation lack of B cells and antibodies
 - -Bruton's agammaglobulinaemia, X-linked agammaglobulinaemia
- Jefferies 2003 btk in TLR signaling (TLR4, TLR6, TLR7, TLR8)

Does the mutation in btk affect TRL signaling and DC function?

• all TLR with known ligands investigated

TLR2	Zymosan, LTA,
TLR6	Peptidoglycan
TRL3	Poly(I:C)
TLR4	Lipopolysaccharide
TLR5	Flagellin
TLR7	Loxoribine, ssRNA
TLR8	ssRNA
TLR9	CpG

Investigated cells

DC obtained from:

- X-LA patients
- healthy donors
- healthy donors pretreated 1h before TLR stimulation with specific btk inhibitor LFM-A13 (25uM / 100 uM)

Conclusion ESID 2005

- Mutation in btk does not infuence:
 - phenotype
 - endoocytic activity
 - potential to stimulate T cell
 - IL-12 production

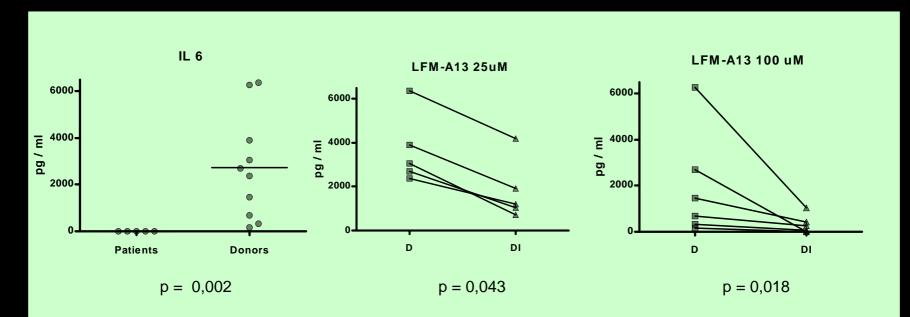
in myeloid dendritic cells after TLR stimulation

Cytokine production

IL-8, IL-10 – no effect of BTK mutation

- IL-6, TNF no difference among 3 investigated group after TLR 2, 3, 4, 5, 6 stimulation
 - TLR 8 stimulation (ssRNA) impaired production

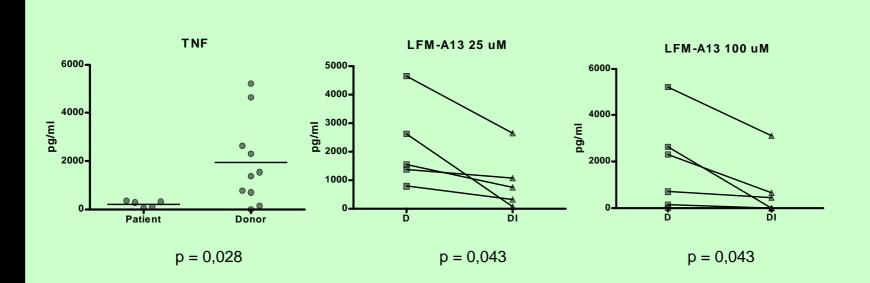
IL-6 production after ssRNA stimulation



D - healthy donor without inhibition

DI - healthy donor pretreated with specific inhibitor of btk

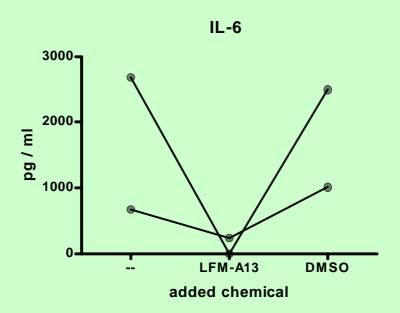
TNF production after ssRNA stimulation



D - healthy donor without inhibition

DI - healthy donor pretreated with specific inhibitor of btk

The influence of DMSO - solvent of LFM-A13



Conclusion

- TLR7 and TLR9 not expressed on myeloid DC no maturation of DC
- no influence of BTK mutation on DC phenotype, endocytic activity and ability to stimulate T cells
- no effect on IL-12, IL-10, IL-8 production
- no effect on IL-6 and TNF after TLR 2, 3, 4, 5, 6 stimulation
- decreased production of IL-6 and TNF after TLR 8 stimulation reason of severe viral infection

Acknowledgement

Jiřina Bartůňková

Anna Šedivá

Jiří Litzman